FOR PROFESSIONAL INVESTORS ONLY. FOR A FULL LIST OF APPLICABLE RISKS, INVESTORS SHOULD REFER TO THE PROSPECTUS OR OTHER OFFERING DOCUMENTS.

# SECURED FINANCE II FUND



31 May 2025

#### **FUND OBJECTIVE**

The Fund seeks to produce an annual interest based return

#### **FUND SUMMARY**

- Invests primarily in structured credit assets secured by residential and consumer, commercial real estate and secured corporate debt collateral
- Seeks to add value through investment in an investment grade portfolio of public and private debt markets
- Rigorous, disciplined and proven investment process bringing together the best ideas from Insight's dedicated Secured Finance Team

# **FUND FACTS**

Fund size: £652.0m

Inception date: 19 June 2018

Benchmark: SONIA

Fund managers: Shaheer Guirguis,

Jason Cameron

Target return: Outperform benchmark by 4% pa (before tax, fees and charges) over rolling three year periods. However, a positive return is not guaranteed and a capital loss may occur.

## SHARE CLASS PERFORMANCE (%) (A £ Acc share class)

	1 month	th 3 months		1 year		3 )	3 years (pa)		5 years (pa)		Since inception (pa)	
Fund	1.15		0.89	7.80			8.07	(	5.97	5.	5.02	
Benchmark	0.37		1.13	4.95			4.38	2.67		2.13		
	Calend	Calendar year returns					12-month rolling returns					
	2024	2023	2022	2021	2020		2024- 2025	2023- 2024	2022- 2023	2021- 2022	2020- 2021	
Fund	11.43	9.84	0.03	4.81	0.72		7.80	10.99	5.48	0.93	9.97	
Benchmark	5.28	4.77	1.42	0.06	0.29		4.95	5.33	2.88	0.27	0.07	

Source: Insight Investment and Rimes. Fund performance is shown for share class A  $\pounds$  Acc and is calculated as total return, including reinvested income, gross of fees and expenses. Gross of fees performance results do not reflect the deduction of charges, which will reduce investors' returns. Benchmark performance shown is for SONIA (previously benchmarked against 3-Month GBP LIBOR until 31st December 2020). Performance for periods over one year is annualised. Past performance is not a guide to future performance. The value of investments and any income from them will fluctuate and is not guaranteed (this may be partly due to exchange rate fluctuations). Investors may not get back the full amount invested.

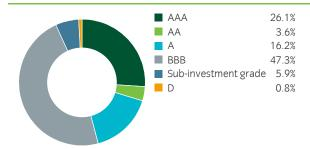
# FUND CHARACTERISTICS

	Fund
Yield (%)	7.11
Weighted average life (years)	3.2
Weighted Average Discount Margin (Assets) vs Sonia (bp)	318
Weighted Average Discount Margin (Fund) vs Sonia (bp)	290

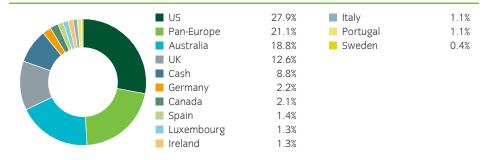
#### **FUND MANAGER COMMENTS**

The Fund outperformed its cash benchmark in May. Risk assets rallied, led by US equities, as trade tensions eased. In contrast, bond yields rose after Moody's downgraded the US sovereign credit rating. European structured credit saw sharp spread tightening, despite robust issuance, as the asset class was buoyed by improved investor sentiment and significant capital deployment. US structured credit saw a recovery in primary issuance against strong demand. In May, benchmark sectors tightened by 10 bp, while higher beta sectors tightened by 20–30 bp. In May, the Fund was active in the primary market, buying asset classes spanning different sectors and geographies on a relative value basis, with a focus on US non-agency residential mortgage-backed securities (RMBS), Australian RMBS, European data centres and EU broadly syndicated collateralised loan obligations. Performance was driven by broad-based spread tightening, as higher beta assets outperformed.

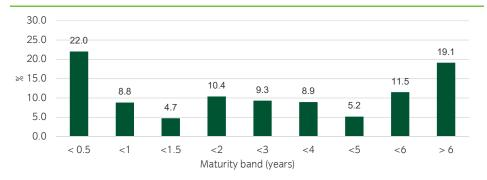
#### **CREDIT RATING**



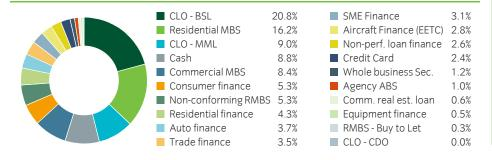
### **GEOGRAPHY**



#### **MATURITY PROFILE**



#### **FUND ALLOCATION**



#### **TECHNICAL DETAILS**

**Legal structure:** Qualifying Investor Alternative Investment Fund (QIAIF)

Domicile: Ireland

**Share class currencies:** Sterling, Euro, US dollar, Japanese yen

**Dealing frequency:** For subscriptions, last Business Day (London) of each calendar month;

For redemptions, last Business Day (London) of each calendar quarter

**Settlement period:** Purchases: T+4, Redemptions: T+15

**Pricing method:** NAV per Share, which may be subject to an adjustment based on the single swing price

adjustment mechanism, as disclosed in the Prospectus

Scheme: LDI Solutions Plus ICAV

**Depositary:** Northern Trust Fiduciary Services (Ireland) Limited

**Administrator:** Northern Trust International Fund Administration Services (Ireland) Limited

**Ongoing charges:** 0.57% (represented by share class B Sterling Accumulation, other share classes are available)



www.insightinvestment.com

The information in this document is general in nature and does not constitute legal, tax, or investment advice. This document may not be used for the purposes of an offer or solicitation to anyone in any jurisdiction in which such offer or solicitation is not authorised or to any person to whom it is unlawful to make such offer or solicitation. Investors are urged to consult their own advisers on the implications of making an investment in, and holding or disposing of shares in the Fund. Portfolio holdings are subject to change, for information only and are not investment recommendations.

- Any losses in the fund will be borne solely by investors in the fund and not by BNY Mellon (including its affiliates); therefore BNY Mellon's losses in the fund will be limited to losses attributable to the ownership interests in the fund held by BNY Mellon and any affiliate in its capacity as an investor in the fund or as beneficiary of a restricted profit interest held by BNY Mellon or any affiliate.
- Ownership interests in the fund are not insured by the FDIC, are not deposits, obligations of, or endorsed or guaranteed in any way, by BNY Mellon. Neither BNY Mellon nor any of its controlled affiliates (which includes the fund's general manager/ managing partner/ investment adviser), may directly or indirectly, guarantee, assume, or otherwise insure the obligations or performance of the fund or of any other covered fund in which the fund invests.
- Information relating to the Fund is correct as at the date stated above and is subject to change. Investors should read the fund's offering documents before investing in the fund, particularly as different share classes may have different technical details. Information about the role of BNY Mellon, its controlled affiliates, and their employees in sponsoring or providing services to the fund are described in the Volcker Rule section of the offering documents.