FOR PROFESSIONAL INVESTORS ONLY. FOR A FULL LIST OF APPLICABLE RISKS, INVESTORS SHOULD REFER TO THE PROSPECTUS OR OTHER OFFERING DOCUMENTS.

GLOBAL ABS



31 October 2023

FUND OBJECTIVE

The Fund seeks to produce a return for shareholders, generated from income and capital appreciation

FUND SUMMARY

- Actively managed to aim to deliver positive absolute returns in excess of a cash benchmark
- Aims to add value principally through A rated securities
- Invests with a bias to global opportunities senior in the capital structure
- Rigorous, disciplined investment process aiming to deliver precision and diversification

FUND FACTS

Fund size: £929.9m (€1.1bn)

Inception date: 10 May 2018

Benchmark: 1 Month ESTER

Fund managers: Tristan Teoh,
Shaheer Guirguis

SHARE CLASS PERFORMANCE (%) (S € Acc share class)

	1 month	onth 3 months		1 year 3 y		years (pa)	5 ye	5 years (pa)		Since inception (pa)		
Fund	0.59		2.08	8.36			1.01	(0.14	0.23		
Benchmark	0.34		0.96	2.86			0.63	0.22		0.17		
	Calendar year returns						12-month rolling returns					
	2022	2021	2020	2019	2018		2022- 2023	2021- 2022	2020- 2021	2019- 2020	2018- 2019	
Fund	-6.07	2.01	-2.26	1.48	-		8.36	-7.47	2.79	-2.50	0.22	
Benchmark	-0.15	-0.57	-0.49	-0.36	-		2.86	-0.36	-0.57	-0.46	-0.35	

Source: Insight Investment and Rimes. All performance is annualised. Fund performance is shown for share class $S \in Acc$ and is calculated as total return, including reinvested income, gross of fees and expenses. Benchmark performance shown is for 1-month ESTER (previously 3-Month EURIBOR until 1st January 2020). Benchmark used is the share class currency equivalent of SONIA. Gross of fees performance results do not reflect the deduction of charges, which will reduce investors' returns. Performance for periods over one year is annualised. Past performance is not a guide to future performance. The value of investments and any income from them will fluctuate and is not guaranteed (this may be partly due to exchange rate fluctuations). Investors may not get back the full amount invested.

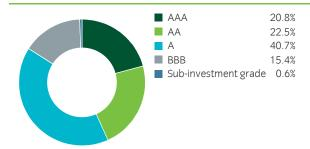
FUND MANAGER COMMENTS

The Fund outperformed its cash benchmark in October, ending with a weighted average rating of single A. Risk assets sold off, due to concerns around rates remaining higher for longer. European structured credit was primarily driven by carry, as higher beta classes and the top end of the capital structure outperformed. Senior asset-backed securities (ABS) offered attractive features during times of stress. Investors absorbed robust broad-based supply across sectors and jurisdictions. Spreads widened within US structured credit, against weakened demand, rate volatility and macroeconomic concerns, only to stabilise after data revealed robust consumer spending. New issuance was strong. Tighter conditions will affect consumers, but ABS structures remain insulated. Performance was driven by carry. The Fund continued its migration toward a single A portfolio rating, rotating out of senior tranches into mezzanine instruments in Australia and the US.

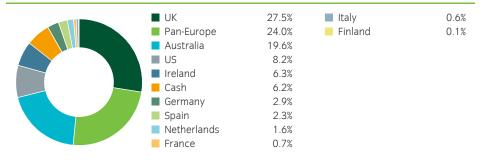
FUND CHARACTERISTICS

	Fund
Yield (%)	7.11
Weighted average life (years)	2.8
Weighted Average Discount Margin vs €STR (bp)	323

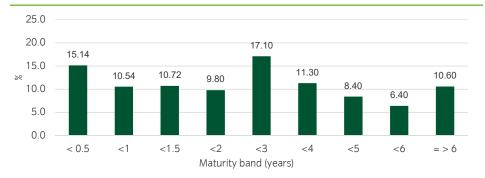
CREDIT RATING



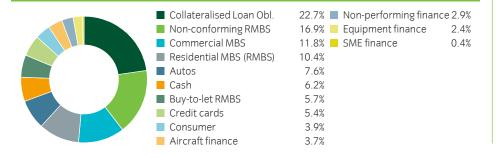
GEOGRAPHY



MATURITY PROFILE



FUND ALLOCATION



TECHNICAL DETAILS

Legal structure: Qualifying Investor Alternative Investment Fund (QIAIF)

Domicile: Ireland

Share class currencies: Sterling, Euro, US

dollar

Dealing frequency: Daily, Midday

Settlement period: T+3

Pricing method: NAV per Share, which may be subject to an adjustment based on the single swing price

adjustment mechanism, as disclosed in the Prospectus

Scheme: LDI Solutions Plus ICAV

Depositary: Northern Trust Fiduciary Services (Ireland) Limited

Administrator: Northern Trust International Fund Administration Services (Ireland) Limited

Ongoing charges: 0.45% (represented by share class B Euro Accumulation, other share classes are available)



The information in this document is general in nature and does not constitute legal, tax, or investment advice. This document may not be used for the purposes of an offer or solicitation to anyone in any jurisdiction in which such offer or solicitation is not authorised or to any person to whom it is unlawful to make such offer or solicitation. Investors are urged to consult their own advisers on the implications of making an investment in, and holding or disposing of shares in the Fund. Portfolio holdings are subject to change, for information only and are not investment recommendations.

- Any losses in the fund will be borne solely by investors in the fund and not by BNY Mellon (including its affiliates); therefore BNY
 Mellon's losses in the fund will be limited to losses attributable to the ownership interests in the fund held by BNY Mellon and any
 affiliate in its capacity as an investor in the fund or as beneficiary of a restricted profit interest held by BNY Mellon or any affiliate.
- Ownership interests in the fund are not insured by the FDIC, are not deposits, obligations of, or endorsed or guaranteed in any way, by BNY Mellon. Neither BNY Mellon nor any of its controlled affiliates (which includes the fund's general manager/ managing partner/ investment adviser), may directly or indirectly, guarantee, assume, or otherwise insure the obligations or performance of the fund or of any other covered fund in which the fund invests.
- Investors should read the fund's offering documents before investing in the fund. Information about the role of BNY Mellon, its controlled affiliates, and their employees in sponsoring or providing services to the fund are described in the Volcker Rule section of the offering documents.

Issued by Insight Investment Funds Management Limited, 160 Queen Victoria Street, London EC4V 4LA. Registered in England No. 01835691. Insight Investment Funds Management Limited is authorised and regulated in the UK by the Financial Conduct Authority.